Welcome to Calder Medical Library

Your Destination for Resources & Training

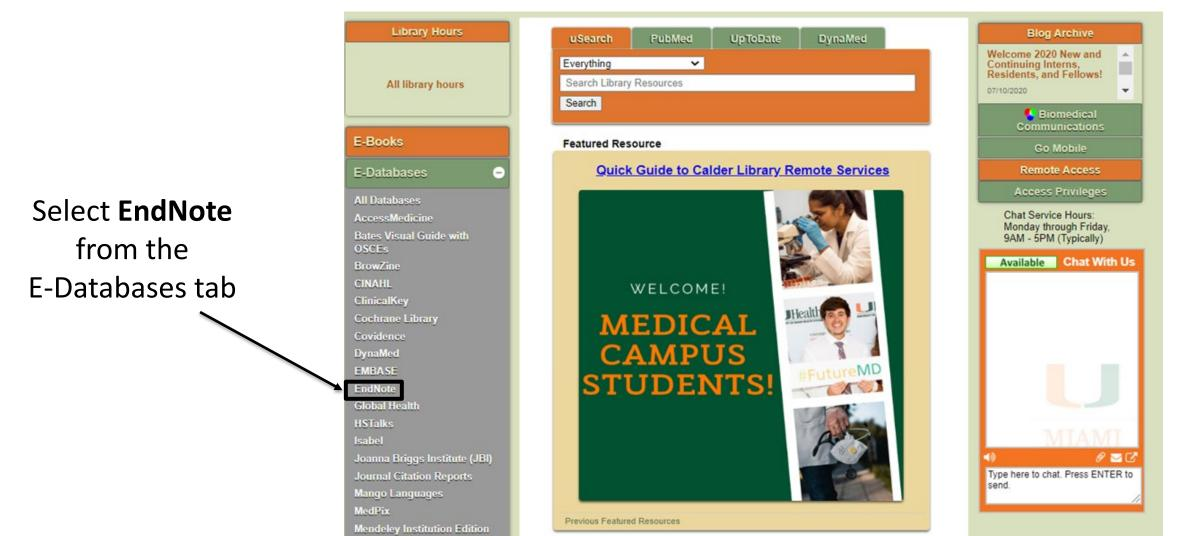


EndNote Desktop Version Download From UMIT

EndNote



STEP 1: Go to the Calder Library Website: calder.med.miami.edu



Log in using your Cane ID & Password



Sign in with your University of Miami credentials (either primary email address or CanelD):

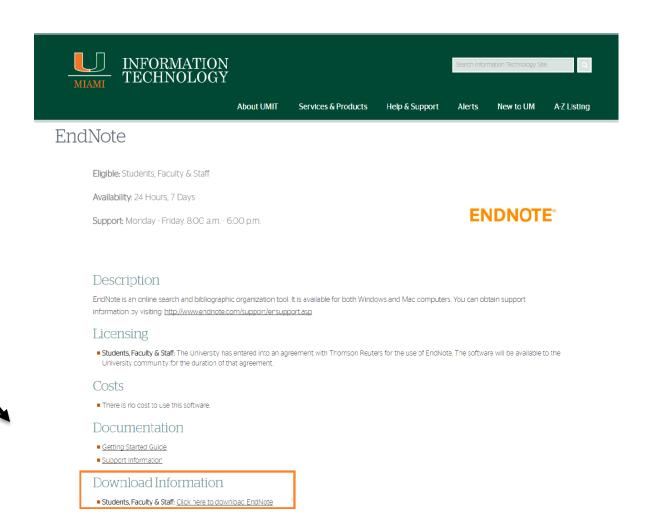
someone@example.com

Password

Sign in

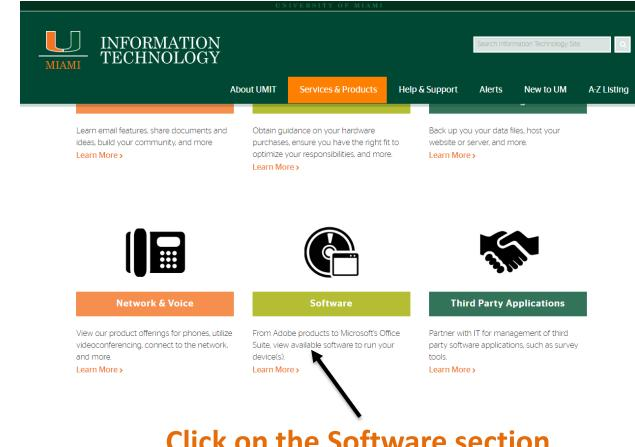
STEP 2: Click on the link at the bottom to download.

Goes directly to the UMIT Software site for EndNote.



You can also find EndNote directly from the UMIT Website, from the Services & Products tab:

http://it.miami.edu/services-and-products/index.html



Click on the Software section



Choose EndNote from the list of Software available





Online search and bibliographic organization tool.

Learn More >



GraphPad Prism

A scientific 2D graphing and statistical software specifically formatted for the analysis of quantitative and categorical data

Learn More >



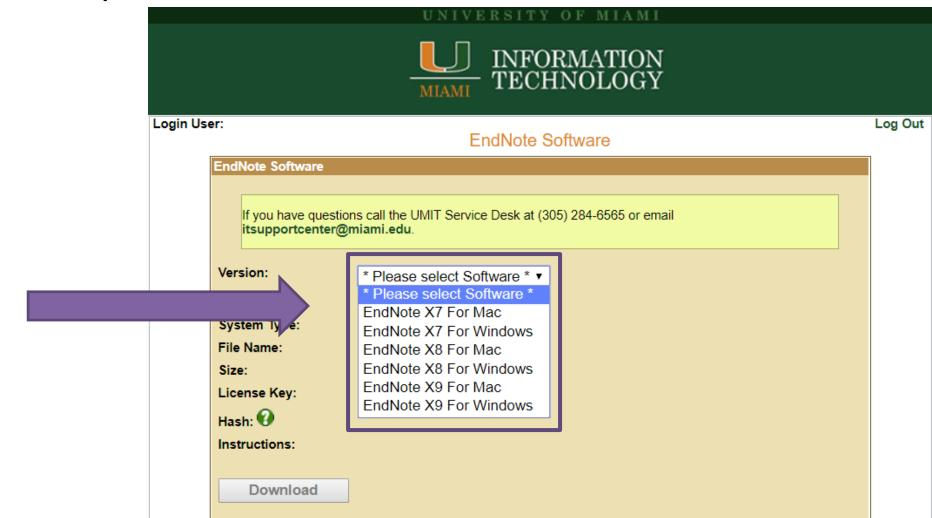
Incommon SSL Certificates

Obtain unlimited certificates for all your domains.

Learn More >

http://it.miami.edu/a-z-listing/endnote/index.html

STEP 3: Select an option for your computer (Mac or Windows). Product Key will be listed once selection is made

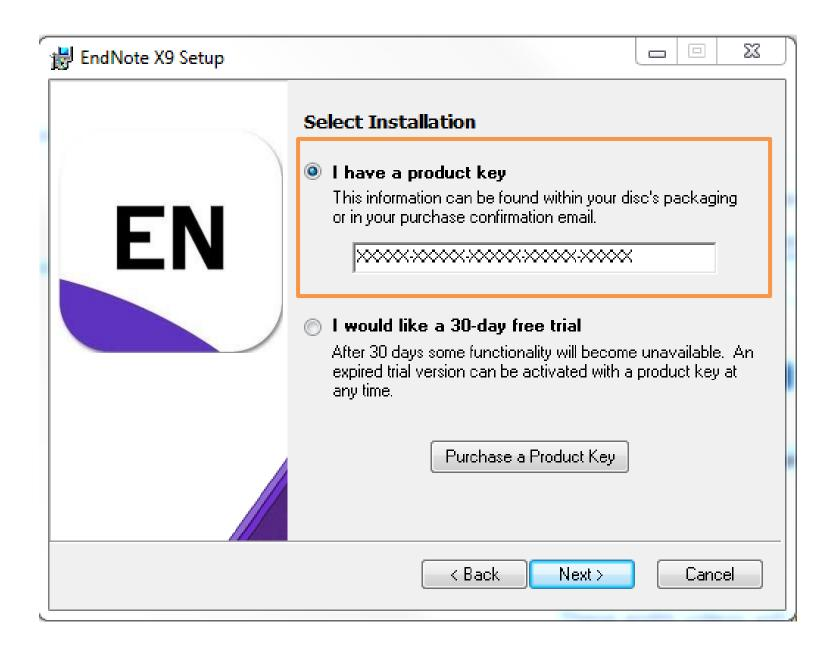


Select a version for Mac or Windows



The Product Key will be displayed. Click Download to begin the process

Enter Product Key when prompted





While Downloading:

- Follow the instructions to proceed with the download.
- Close all Microsoft applications.
- EndNote will not download if applications are open.



If you are a <u>Resident, Fellow or Observer,</u> you will not be able to download from UMIT.

IMPORTANT!!!

 Contact UMIT directly by emailing software@miami.edu for access to the software.